

# PROJECT DESIGN CERTIFICATION PROGRAMME





## **Overview**

This tutor-based online certification programme provides a practical approach to project design, helping professionals reach their long-term goals. It brings together experts in project management and resource mobilization as well as creative thinkers, in a collaborative and instructive online space.

Are you ready to become a certified project design professional?



# Why a project design certification programme?

Organizations require their staff to develop and implement projects in their respective areas of specialization. These professionals are often highly specialized in their technical area, but lack the competencies needed to design well-structured and complete projects.

This certification programme contributes to closing this skills gap and enhancing the candidates' personal skills and this way strengthening their capacity to design successful projects and to mobilize resources.

After all, a well-written project document


- is the first step in ensuring project success, and
- is the best entry point for fundraising and partnership building.

# 75% 100%

## What will I be able to do?

- Identify project opportunities for an organization
- Use a set of tools and techniques to identify, design, plan, and budget projects
- Develop a project document and mobilize resources
- Identify potential partnerships for development cooperation





# What certification will I get as a successful candidate?

- You will obtain a certificate of achievement once you have completed successfully the programme requirements.
- This certificate will demonstrate that you possess the right knowledge, skills and attitudes to design development projects.
- At the end of the programme, you will have designed and completed a project document as part of the certification programme - a great addition to your CV!

# Why should I join?

This course is delivered through distance learning and deployed on the ITCILO e-campus. It frees you from the classroom and gives you the flexibility to complete the learning modules at your own pace and to fit the weekly assignments and the project within your own schedule.

- Project design skills are essential to professionals working in development.
- Employers that sponsor participants obtain project documents ready for use.
- Participants receive a professional certification attesting their capacity to design projects.
- The programme was developed and is implemented by project management experts and practitioners.
- Participatory activities include self-guided modules, an online forum, practical assignments, coaching and tutoring.
- Participants get permanent access to the project design toolkit.

## Who takes this course?

- Development cooperation professionals
- Technical specialists active in the development sector
- Resource mobilization officers
- Project managers and assistants
- Programming and planning officials



# What are the programme objectives?

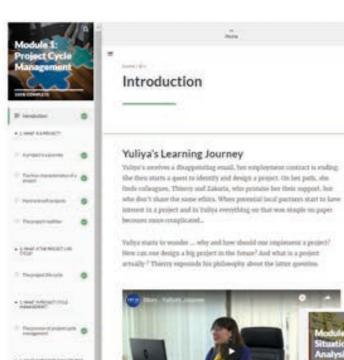
At the end of the programme, you will:

- Have demonstrated that you can apply project identification, design and planning processes and use management tools and techniques to design effectively projects.
- Have understood the social complexity of development project and acknowledged the importance
  of stakeholders' participation in project design.
- Have produced a complete project document using recognized international norms under guided supervision.

# What does the programme contain?

The programme is divided into 10 modules which require 7 - 10 hours of effort from candidates per week. On a weekly basis, learning modules are deployed.

- Introduction to Project Cycle Management (PCM) and to the project documents
- 2. Situation analysis: stakeholder and target group analysis
- 3. Situation analysis: problem analysis
- 4. Strategic planning and assessment of alternatives
- 5. The logical framework, the results chain and the theory of change
- 6. Assumptions and risk management
- 7. Monitoring and evaluation
- 8. Operational planning and budgeting
- 9. Institutional arrangements and implementation modalities
- 10. Introduction to Project Funding Mechanisms and Modalities Optional module on Soft Skills



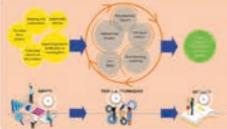




Next likely, you already powers gate some intrinsic knowledge on what a project is. Click on the burgets below, starting with VTART and following the numbers until you said at PHNSH, to leach from Professor Thierry just how much you are sixedy bendlar with projects.



During this course, you will travel along with Yuliya and her s. together you will acquire a detailed understanding of what a g It is characterized by and what the project cycle management



#### Knowledge check

Till you understand the content of this chapter Clark your knowledge with the gate below.







Principal and S



#### You cannot put Monitoring and Evaluation approaches into a box!

"As the panel demonstrates, it seems there is no but to clearly fit monitoring and evaluation in. Panelists disagree on definition, types of evaluation governors and on monitoring and malaatan appealches.



Why se? Necessar in the montroling and evaluation world, managers, evaluation, mentioning and evaluation specialists, among others, are successfundy bissed by their perception of the word.

Each of as preselves the complexity of programmes and projects from a different paradigm..."

Patent Nery

#### What is a stakeholder analysis?



"This chapter will provide you with twin and techniques to get as in -legith revenies of print stude bubbles in terms of their complex. printereses, meditalism, recatories, espectations and provinginion."

#### Zakaria is in a complex social system

Zaktota's project statisholders got/kly rejected the posject proposal. Before that risker-call, he was confident that his local partners would have approved the postery discussest. The bond reality, however, has tought birm simurating different. He premised folious a job on this present which is now. unlikely to muterialize. He is looking out for lay and, above all, the last



#### aradigms

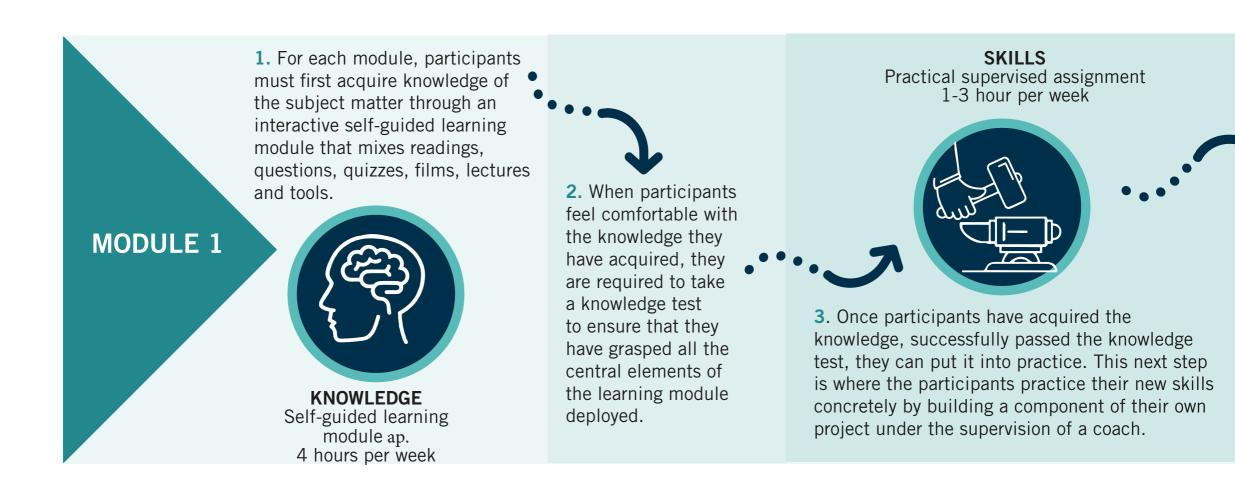
repla, approaches and techniques in the field setes from the co-extension of those main-







# What approach and methodology is used to deliver the online



## course?

4. Through each module, the candidates are also led to reflect on the human, ethical and moral aspects, in other words the attitudes to adopt, in order to design projects that will be firmly anchored in the institutions and that will succeed.



ATTITUDES
Reflectionsand discussions
1 hour per week

# Assessing the certification programme candidates

- Each week, participants build a component of their project document, these single pieces are assessed and graded all along the implementation of the programme.
- Nevertheless, to assess the coherence and relevance of the project proposal built piece-by-piece throughout the modules, participants are ultimately required to assemble all elements to complete and write an entire project document in its light version.
- It is through the project document that programme assessors can ultimately perform the certification of project designers.





# Who is behind the programme?

The content experts behind this course are ITCILO staff, project management consultants/experts and e-learning firms who collaborate with the ITCILO.

### What are the technical requirements needed?

For a successful interactive learning experience, you need a computer or telephone with a good Internet connection and speakers. This course often makes use of multimedia material, some of which may take a little longer to display if your connection is not good. We offer three ways of accessing our courses, the classic one using a PC and browser (we recommend Chrome/Firefox/Safari), or via mobile phone using the browser (we recommend Chrome/Safari) or via our eCampus ITCILO App.



# INTERNATIONAL TRAINING CENTRE OF THE ILO Organizational Development and Project Services Programme (ODPS) Viale Maestri del Lavoro, 10 10127 Turin - Italy

Design and layout by the International Training Centre of the ILO, Turin – Italy

y.dzhulyk@itcilo.org

Cover photo: Cover photo: Unsplash /.....